

31st Annual National Conference Houston, TX

2015 Professional Practices Program

My Elections Gateway

San Bernardino County, CA

Submitted by:

Michael J. Scarpello
Registrar of Voters
777 E. Rialto Avenue
San Bernardino, CA 92415
909-387-2100
Michael.Scarpello@rov.sbcounty.gov
www.sbcountyelections.com

Overview

The San Bernardino County Elections Office of the Registrar of Voters maintains a comprehensive and well-designed website that provides information to voters, poll workers, candidates, and the media. The website is a critical communications tool because the office conducts elections for offices in 24 cities, 52 school districts, 69 special districts, 34 state offices, 7 federal offices, 15 county offices, and 69 judicial offices. The website has served the citizens of San Bernardino County well, but it had only provided generic information to voters, and that information is sometimes difficult to find due the large amount of information on the site. While the Elections Office has released a few applications that have delivered limited customized information to voters, a more comprehensive solution was desired in order to deliver more user friendly, customized information to voters. So, in 2014 the Elections Office developed and published "My Elections Gateway".

Solution Options

In early 2014, the Elections Office challenged itself to find a better way to deliver customized election information to individual voters, and began exploring several options that would help achieve this goal. Three potential solutions were identified. One option was to continue to develop and improve the design and content of the existing website by gathering customer feedback and monitoring the effectiveness of the improvements. Although this was a reasonable option, the Elections Office had already spent significant resources designing the website and organizing the content. Any additional effort on this front would not likely help to close the information gap for voters searching for personalized information.

A second option was to create or purchase an application that voters could download to their mobile device in order to get their voter information. Even though other counties had already created mobile applications that had some features that were interesting, the Elections Office determined that a mobile application had some drawbacks. The Elections Office found that many voters were likely to be hesitant to download a mobile application for an event such as an election that takes place so infrequently. In addition, the mobile application solution would require us to maintain simultaneously both the mobile application and our existing website. Simultaneous maintenance of this nature is labor intensive and carries the risk of varying information from the application to the website.

A third option was to develop a mobile responsive application accessible from the existing Elections Office website. This option would allow for access to the application from both mobile devices and desktop computers. While all three options were reasonable, the Elections Office believed that pursuing the option to develop a mobile responsive application within our existing website was the most effective and economical method to deliver personalized information to voters.

Application Requirements


The first step in the development of the application was to document the application's business requirements. The requirements included the need for the application to deliver personalized information to voters including: 1) voter registration information [address, mailing address, D.O.B., contact information, party preference, voting method, language preference], 2) registration locations, 3) voting districts, 4) sample ballot, 5) polling place/mail ballot drop-off maps and driving directions, 6) mail ballot status, 7) election results, 8) provisional ballot status, 9) voting history, 10) eligible elections, 11) elected officials, and 12) campaign finance records.

The application also needed to provide personalized information for poll workers including: 1) completed employment application, 2) communications from the Elections Office, 3) scheduled

training classes, 4) online training class access, 5) work assignments, 6) map and driving directions to assigned workplace, 7) performance evaluations, and 8) paycheck tracking. Finally, the application needed to provide personalized information for candidates including: 1) calendars of important deadlines and events, 2) competed candidate filing forms, 3) campaign finance forms and manuals, 4) educational materials, 5) data reports used in campaigns.

Application Design

After documenting the business requirements, the design phase of the project began. In order to design the technical infrastructure of the application, the Elections Office IT staff first analyzed the data that would be needed from the voter registration system to meet the application's business requirements. Then, the staff made the decision to use web application programming interfaces (Web APIs) to access the Elections Office's data. The use of this type of architecture leverages the APIs for a variety of services for not only this application but for future internal and external applications.



In designing the front-end screens for the application, the design team put a lot of emphasis on both the marketability as well as the usability of the application. In order to make the application marketable, a meaningful and memorable name was desired. The team wanted a name that provided voters with a clear understanding of the intended use of the application. Several ideas were considered and tested but ultimately "My Elections Gateway" (a.k.a. M.E. Gateway) was chosen. Next, a logo was developed and published on the front page of the office's website that conveyed the message that voters could access personalized

election information for **ME** with the **M** and **E** also serving in the words **My** Elections Gateway. A voter is also shown walking down a path and through a gate symbolizing that this gateway will lead voters to their personalized information. The logo was used in several ways when the user-friendly pages of the application were being developed.

Application Programming/Promotion/Release

When designs were completed, programming of the application was performed by the Elections Office IT staff as well as the County's Information Services Department. Application testing was performed internally by staff members. After testing, the first phase of the application was released in time for use in the 2014 Gubernatorial General Election. This release included personalized voter information. To promote M.E. Gateway, the Elections Office sent out press releases, incorporated M.E. Gateway on office pamphlets and flyers, and prominently linked M.E. Gateway on the front page of the office's website. When appropriate, office staff educated callers about the application and suggested they use it to find the answers to their questions in the future.

Results

Since launching M.E. Gateway, feedback from the public has been overwhelmingly positive and users report that it is easy to use and very helpful in finding personalized information. As of late, analysis of incoming Elections Office phone calls shows a reduced number of calls for frequently asked questions on personalized information available in M.E. Gateway.

Future Enhancements

Currently, the Elections Office is monitoring its website analytics and user feedback to analyze use of the application. This information will influence future design modifications of the phase one release. In 2016, phase two (personalized poll worker information) and phase three (personalized candidate information) will be developed and published on the Elections Office website.

Screenshots



- New <u>Polling Place Look-up tool</u>
- o New District Look-up tool
- Other improvements in the elections process

Your feedback is important. Please click here to let us know how we are doing and what we can do to better serve





What's New

11/03/2015 - Consolidated Election Notice of Offices Up for Election

08/25/2015 - Consolidated Mail Ballot Election Public Notice - Extension of Candidate Filing Period

06/02/2015 - Town of Yucca Valley Special Election Final Unofficial Election Night Results

Public Notice - Observation Schedule

View More News...

Voter Registration

Register Online Now

Quick Links

- Who May Register
 Where to Register
 How to Register
 When to Register

Public Access to Voter Registration Records

- Weekly Report of Registration
 Certified Copy of Voter Registration Record
 Purchasing Voter Files & Custom Reports

Voting

Voter Information Guide Voting Options

- Vote Early Vote by Mail Vote on Election Day
- **Ballot Counting Process**

Elections

08/25/2015 - Consolidated Mail Ballot

06/23/2015 - Hi-Desert Memorial Healthcare District Special Mail Ballot

06/02/2015 - Town of Yucca Valley Special

03/24/2015 - City of Chino Special

03/17/2015 - State Senate District 21 Special Primary

View More Elections...

Elected Officials & Candidates

Elected Officials

Candidate Information

Campaign Finance Information

Election Workers

Election Poll Worker Program County Employee Information

Student Information

Poll Worker Training

Poll Worker Application [pdf] County Employee Poll Worker Application [pdf]

Introduction Screen

MY ELECTIONS GATEWAY

 $\mathbf{M}\mathbf{y}$ \mathbf{E} lections Gateway is a new application developed by the San Bernardino County Elections Office that provides registered voters in San Bernardino County access to personalized election information.

So, now you have two ways to access election information in San Bernardino County.

- 1. Search the Elections Office website for the information you need, or
- 2. Sign-in to My Elections Gateway and your information will be retrieved and presented to you.

Sign In!

Click the "Sign In" button located on the bottom left corner of the screen. After you sign in, you will be able to access personalized election information, including:

VOTER REGISTRATION

- ★ My Registration Status
- ★ My Registration Locations
- ★ My Districts

VOTING

- ★ My Voter Information Guide and Sample Ballot
- ★ My Polling Place
- ★ My Mail Ballot Drop-Off Map
- ★ My Mail Ballot Status
- ★ My Election Results
- ★ My Provisional Ballot Status
- ★ My Voting History

ELECTIONS

★ My Elections

ELECTED OFFICIALS AND CANDIDATES

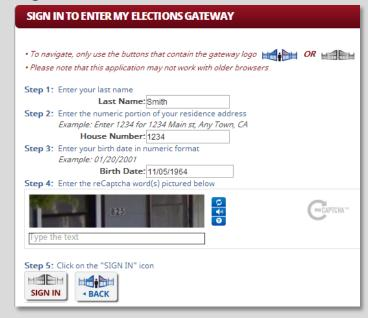
- * My Elected Officials
- ★ My Elected Officials' Campaign Finance Records

OTHER

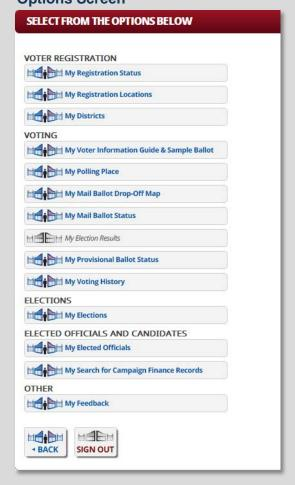
★ My Feedback



Sign in Screen



Options Screen








is clicked.

DAVID SMITH'S REGISTRATION INFORMATION

MR DAVID E SMITH
1234 SOME RD SOME CITY, CA 12345
11/05/1954
(123)123-1234
REPUBLICAN
MAIL
ENGLISH
11/16/2010





is clicked.

DAVID SMITH'S DISTRICTS AND ELECTED OFFICIALS

DISTRICT NAME	STATISTICS	ELECTED OFFICIALS
COUNTY OF SAN BERNARDINO	<u>Statistics</u>	Elected Officials
SUPERVISORIAL 5	<u>Statistics</u>	Elected Officials
CONGRESSIONAL 31	<u>Statistics</u>	Elected Officials
SENATE 23	<u>Statistics</u>	Elected Officials
ASSEMBLY 40	<u>Statistics</u>	Elected Officials
BOARD OF EQUALIZATION 4	<u>Statistics</u>	Elected Officials
CITY OF SAN BERNARDINO	<u>Statistics</u>	Elected Officials
CITY OF SAN BERNARDINO-WARD 6	<u>Statistics</u>	Elected Officials
BD OF ED - AREA D	<u>Statistics</u>	Elected Officials
SAN BERNARDINO CITY UNIFIED	<u>Statistics</u>	Elected Officials



Screen displayed when Statistics link is clicked.

DAVID SMITH'S DISTRICTS AND ELECTED OFFICIALS

STATISTICS FOR CITY OF SAN BERNARDINO

Political Party	-	Total Registered Voters				Registered Mail Ballot Voters		
	Count	%	Count		% of Registered	Count	% of Total Mail	% of Registered
				Voters	Voters		Voters	Voters
DEMOCRATIC	33555	42.5%	17883	42.9%	22.6	15672	42.0%	19.8%
REPUBLICAN	25128	31.8%	12584	30.2%	15.9	12544	33.6%	15.9%
AMERICAN INDEPENDENT	2285	2.9%	1174	2.8%	1.5	1111	3.0%	1.4%
GREEN	238	0.3%	144	0.3%	0.2	94	0.3%	0.1%
LIBERTARIAN	413	0.5%	204	0.5%	0.3	209	0.6%	0.3%
PEACE AND FREEDOM	483	0.6%	283	0.7%	0.4	200	0.5%	0.3%
OTHER	193	0.2%	106	0.3%	0.1	87	0.2%	0.1%
NO PARTY PREFERENCE	16670	21.1%	9284	22.3%	11.8	7386	19.8%	9.4%
District Total	78965	100%	41662	100%	52.8%	37303	100%	47.2%



Screen displayed when Elected Officials link is clicked.

DAVID SMITH'S DISTRICTS AND ELECTED OFFICIALS

ELECTED OFFICIALS FOR CITY OF SAN BERNARDINO

City of San Bernardino Mayor					
Phone	Website	Email			
(909)886-5825	http://www.ci.san-bernardino.ca.us/cityhall/mayor/	davis@gmail.com			
City of San Bernardino City Clerk					
Phone	Website	Email			
(909)452-5183	http://www.ci.san-bernardino.ca.us/cityhall/city_clerk/	gigi@goddy.com			
City of San Bernardino City Attorney					
Phone	Website	Email			
(909)882-1054	http://www.ci.san-bernardino.ca.us/cityhall/attorney/	gary1@gmail.com			
City of San Bernardino City Treasurer					
Phone	Website	Email			
(909)384-5002	http://www.ci.san-bernardino.ca.us/cityhall/treasurer/	davidk@aim.com			
	Phone (909)886-5825 Terk Phone (909)452-5183 attorney Phone (909)882-1054 reasurer Phone	Phone Website (909)886-5825 http://www.ci.san-bernardino.ca.us/cityhall/mayor/ Clerk Website (909)452-5183 http://www.ci.san-bernardino.ca.us/cityhall/city_clerk/ uttorney Phone Website (909)882-1054 http://www.ci.san-bernardino.ca.us/cityhall/attorney/ reasurer Phone Website			



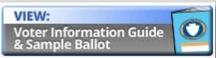
Screen displayed when



is clicked.



Screen displayed when



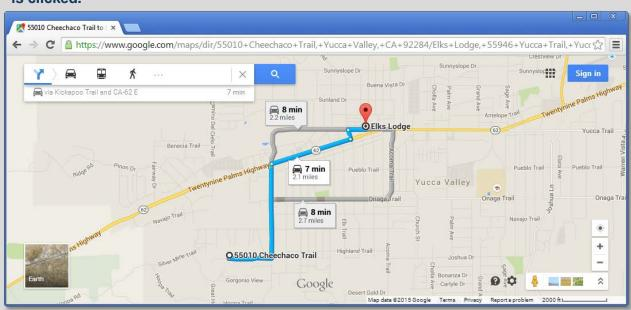
is clicked.



Screen displayed when



is clicked.



Screen displayed when



is clicked.

DAVID SMITH'S VOTER HISTORY

Date	Election	Voted?
11/04/2014	2014 STATEWIDE GENERAL ELECTION	NO
06/03/2014	2014 STATEWIDE PRIMARY ELECTION	NO
08/27/2013	CONSOLIDATED MAIL BALLOT ELECTION	NO
11/06/2012	PRESIDENTIAL GENERAL ELECTION	YES
06/05/2012	PRESIDENTIAL PRIMARY ELECTION	YES
04/17/2012	TWENTYNINE PALMS WD SPECIAL MAIL BALLOT ELECTION	YES
11/02/2010	GENERAL ELECTION	YES
06/08/2010	STATEWIDE DIRECT PRIMARY ELECTION	YES
08/25/2009	GENERAL DISTRICT MAIL BALLOT ELECTION	NO
05/19/2009	STATEWIDE SPECIAL ELECTION	NO



Screen displayed when



is clicked.

DAVID SMITH'S ELECTIONS

Date	Election
08/25/2015	CONSOLIDATED MAIL BALLOT ELECTION
06/23/2015	HI-DESERT MEMORIAL HEALTHCARE DIST SPECIAL ELECTION





Screen displayed when



is clicked.

